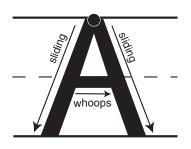
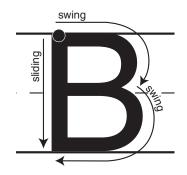
Letter <u>formation</u>, <u>directionality</u> and <u>placement</u> are taught through a visual, auditory, kinesthetic, and tactile process.

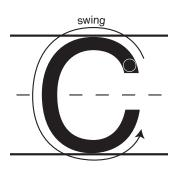
Process:

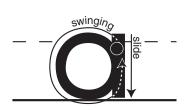
- 1. Student places index finger of the writing hand on the starting dot.
- *2. Student follows the arrow while saying the movement out loud in a sing-song voice.

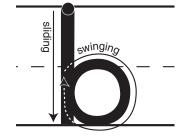
*Movement	Model	Saying
Half Circle (open circle)	swing	"swing"
2. Full Circle (closed circle)	swinging swinging	"swinging"
Vertical or slanted line from dotted line to bottom line		"slide"
Vertical or slanted line from the top solid line through the dotted line to the bottom solid line	aliding space of the space of t	"sliding"
5. Pulling up from the bottom solid line to the middle dotted line	apils of imp	"climb"
6. Pulling up from the solid bottom line through the middle dotted line to the top solid line	Significant of the state of the	"climbing"
7. Any stroke that is not circular, vertical, or that falls below the bottom solid line	whoops swinging slide	"whoops"

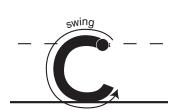


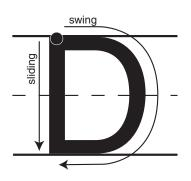


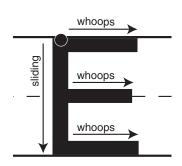


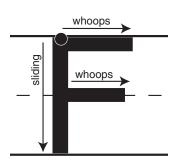


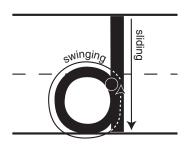




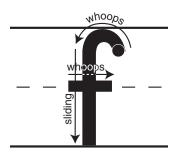









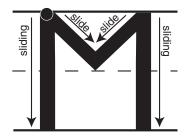


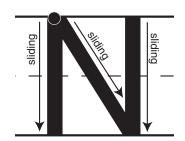


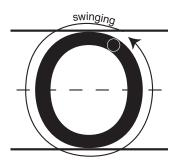
Phonics Guide and Lesson Plans H-1

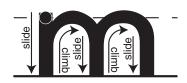


H-2 Phonics Guide and Lesson Plans



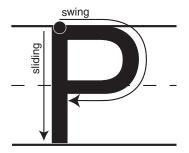


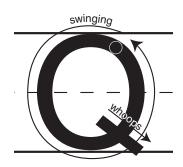


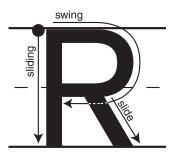


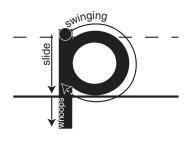


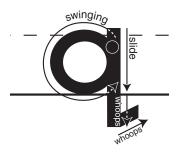






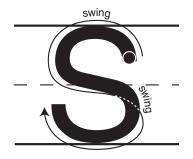


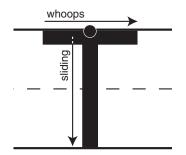


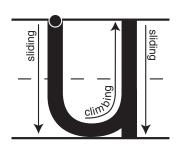




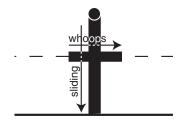
Phonics Guide and Lesson Plans H-3



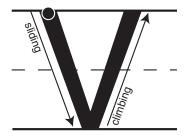


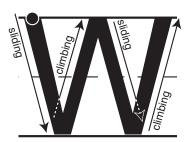


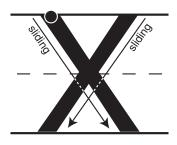








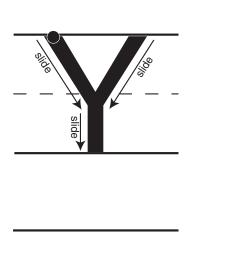




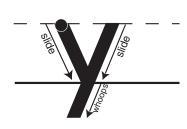











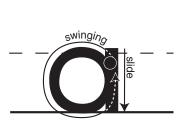


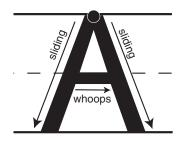


Phonics Guide and Lesson Plans H-5

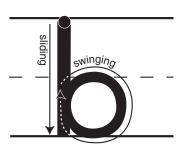


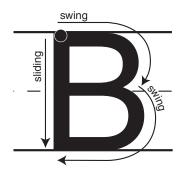
H-6 Phonics Guide and Lesson Plans




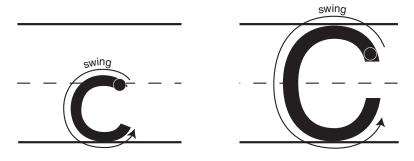


Name					
swinging				 	
slide					
swinging					
slide				 	
Slaing				 	
whoops					
_					
Siding Siding					
whoops		-	-	 	

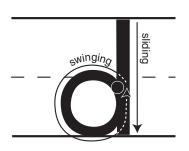


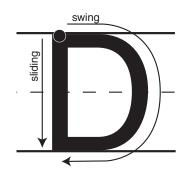





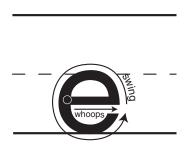


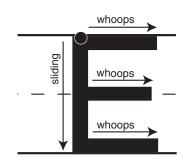
Name		
swing	 	
swing	 	
swing		
swing		




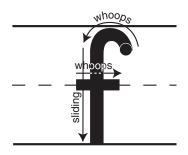


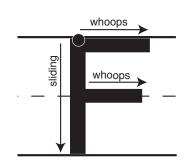





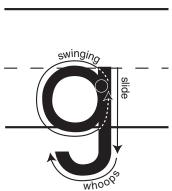


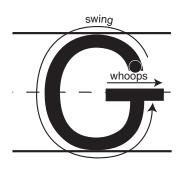




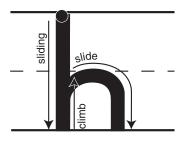


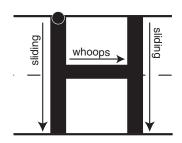





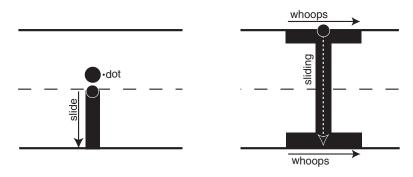


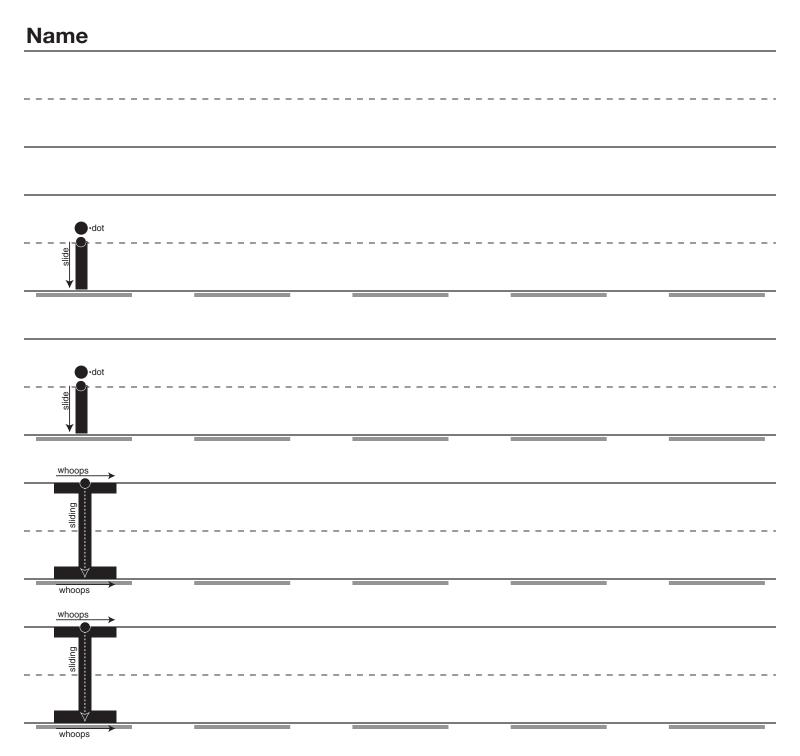
Name			
		. – – – – – – – – –	
swinging			
slide			
whoop			
_{swinging}			
slide	. – – – – – – – – – –		
No Co			
whoops			
whoops			

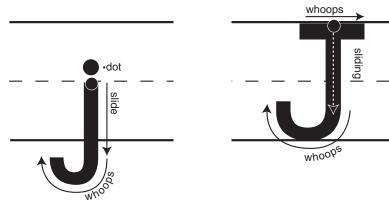





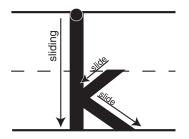


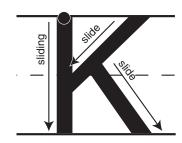





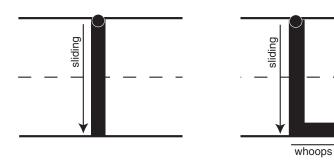







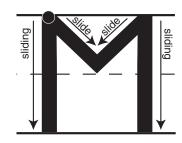





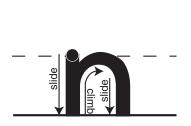


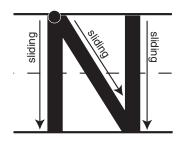





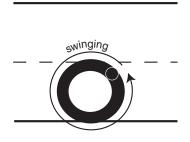


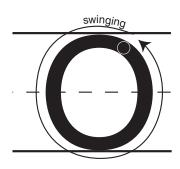




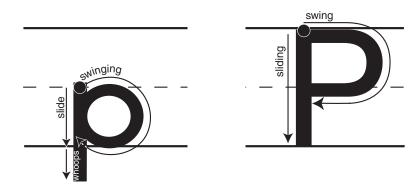


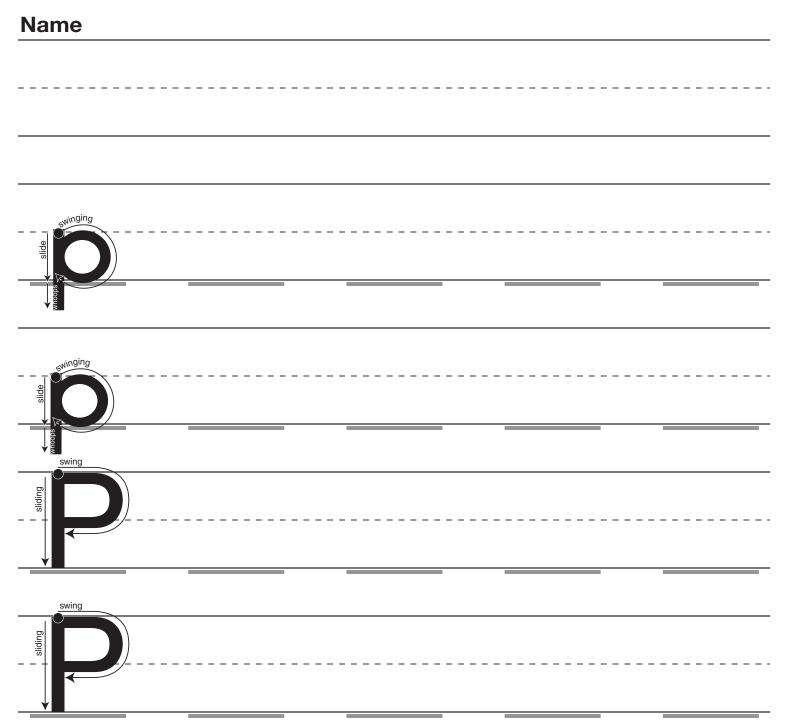


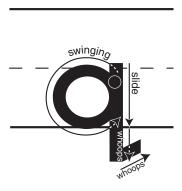


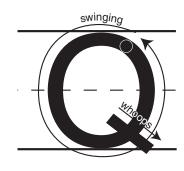


Name	
_{SWinging}	
swinging	
swinging	
swinging	

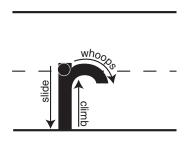


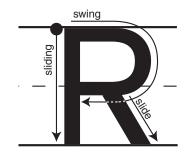





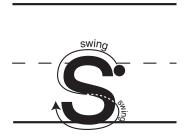



Name		
swing <i>ing</i>		
WHOODS WIFEOODS		
swinging		
slide		
swinging whools		
M100015		
swinging		
All do to	 	



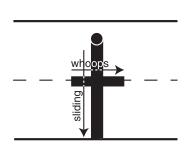


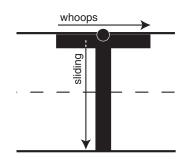


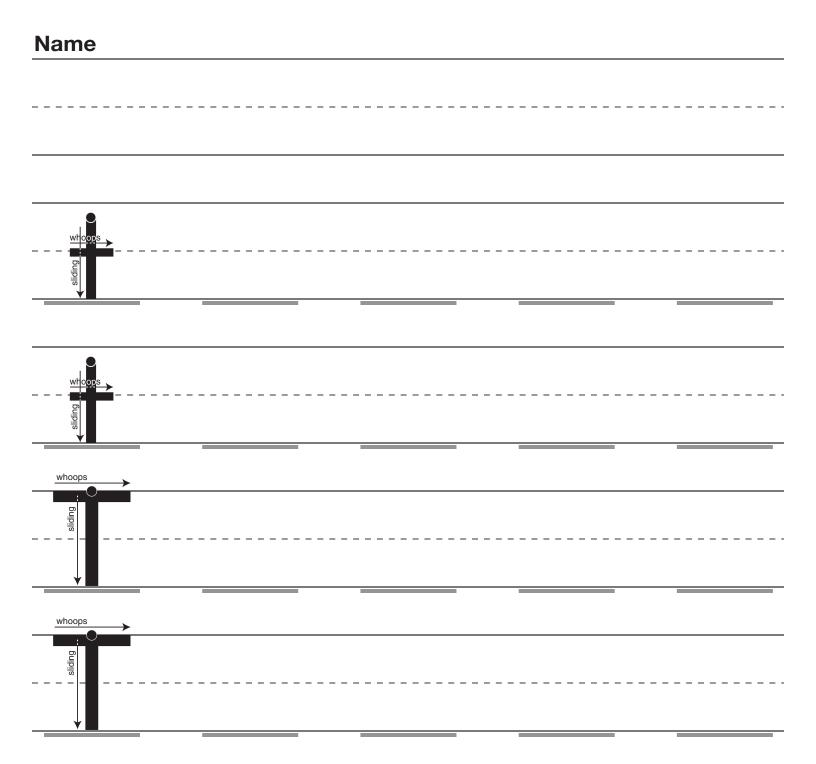


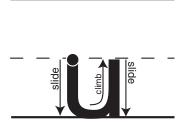


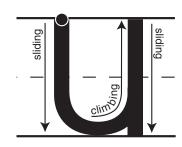
Name			
swing			
inig			
swing	 	 	
lä		 	
swing			
Isming	 	 	
swing			
Reming	 	 	




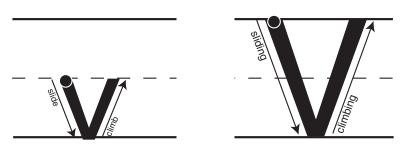











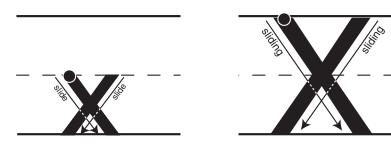


Name			
Silde			
Salide Quillo			
Silding		 	
olimbing			
alding			

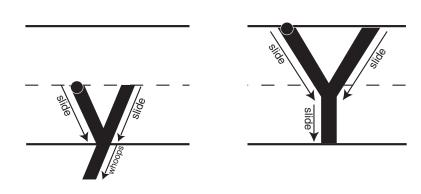




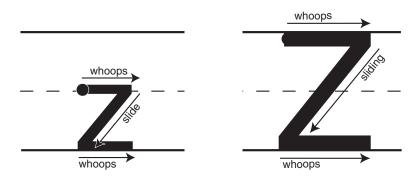
Name			
Single Control of the	 	 	
Signe dullo			
Climbing	 	 	
1/2			
Glimbing Colimbing	 	 . – – – – – – –	




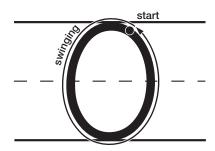
Name		




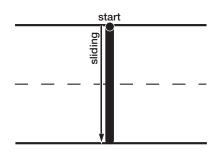
Name		
Secondary Second		
_		
\$ P.		

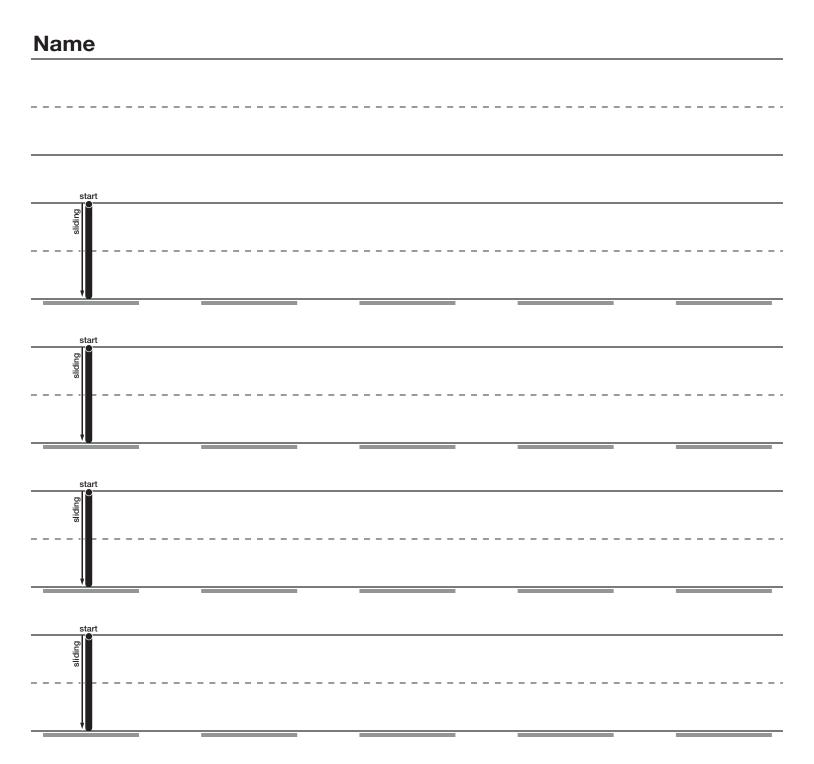


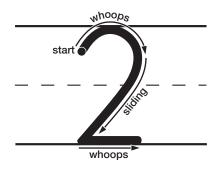





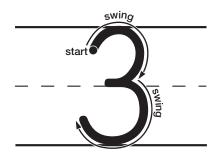





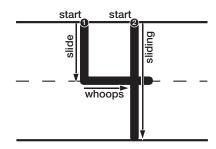





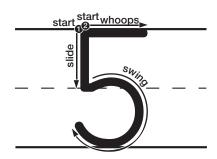




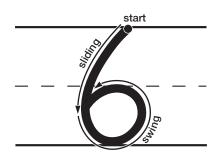




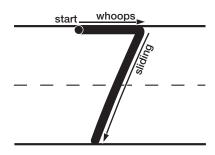




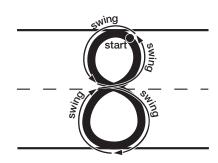
Name		
start start whoops		
skilde		
start start whoops		
swing		
start start whoops		
swing swing		
start start whoops		
skiide		



Name		
start		
start		
start		
Distriction of the second of t		
start		
		 . – – – – – – – – – –



Name		
start whoops		
Bulgus		
start whoops		
Silving	 	
startwhoops		
start whoops		
Supple Supple		



Name		
Swing		
start swiing		
Silling Silling		
swing		
start swing		
Swing		
start swing		
Sulling Sulling		
qwing		
start		

